

A DIVISION OF CUSTOM CONTROL TECHNOLOGY, INC.

2230 West 77th Street. Hialeah, FL 33016 Phone: 305-805-3700 Fax: 305-818-5976 email: gerry@cct-inc.com



LED Wall Pack Lamp 30W

Item No.: CCT-WP-030



CE

Product Features

- Beam angle: 120 degrees
- Aluminum fins heat sinks is good for heat dissipation.
- It's major to replace the conventiona wall pack light
- Green, energy saving, long and reliable life of 50,000 hours
- No RF interference, No IR/UV radiation , no mercury pollution
- ◆ Wide colour availability in degrees Kelvin(K),2700-6700K
- Streamline exterior design, beautiful appearance
- Environment friendly ,energy saving (70~80%)
- Special circuit design, each LED work separately, avoiding the single broken LED influence problem

Technical Specifications

reclinical Specifications		
Rated Power	30W	
Input Voltage	100-277VAC / 50-60Hz	
Certificate	CE ROSH	
PF	>0.95	
Power Efficiency	>88%	
Beam Angle	120°C	
Light Source/Count	110pcs 5630 SMD LED / Samsung LED	
Lamp Base	2 pin wires	
LED Luminous Efficiency	>90lm/w	
Luminous Flux	2700 lm ±10%	
Color Temperature Standard	Warm White: 2,700 ~3,500 K Natural White: 4,000~5,000 K Cool White: 5,500~6,700K	
Color Rendering Index(CRI)	Ra>80	
LED Emitter Life	50,000hours	
Replacement	HPS 90W	
Applications	Lighting building facades, loading areas,garages,custom applications ,etc	
Operating Temperature	- 40 ~ 45°C	
The Dimensions	363*230*195mm	
N. W	4.25kg	
Packing	1pc/Box	
Packing Size (L*W*H)	410 * 270 * 230 cm	

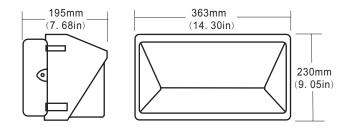


CCT LIGHTING SYSTEMS, INC A DIVISION OF CUSTOM CONTROL TECHNOLOGY. INC

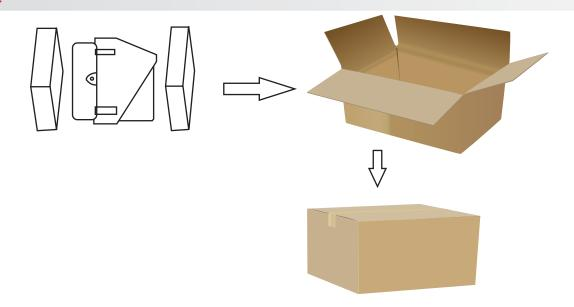
2230 West 77th Street. Hialeah, FL 33016 Phone: 305-805-3700 Fax: 305-818-5976 email: gerry@cct-inc.com



Mechanical Specification



Package



Packaging unit	Dimensions (L * W * H)	Volume weight
1pc/Box	410*270*230mm	7.5kg

Application







LIGHTING SYSTEMS, INC A DIVISION OF CUSTOM CONTROL TECHNOLOGY, INC

2230 West 77th Street. Hialeah, FL 33016 Phone: 305-805-3700 Fax: 305-818-5976 email: gerry@cct-inc.com

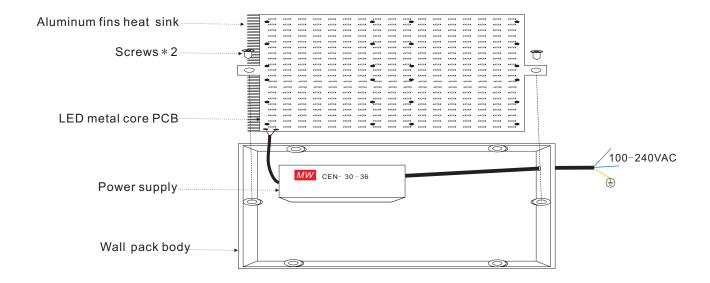


LED RETROFIT FOR WALL PACK

- How the fixture looks after the installation of the LED retrofit plate into a canopy fixture
- No wall pack cutting Fast Installation, No Leaks
- ▶ It has now been converted from a high energy consuming HID system to an energy saving LED, providing a green solution and allowing you to recycle and retrofit your existing fixture.
- ♦ It's as simple as 1, 2, 3. Ready to go.......




Typical Canopy Light Retrofit



Environment

Body Temperature



Working Temp.	—20~45℃
Working Humidity	<80% RH, (non-condensing)
Storage Temp.,Humidity	—40~55℃,<90% RH

Cautions: No unventilated application



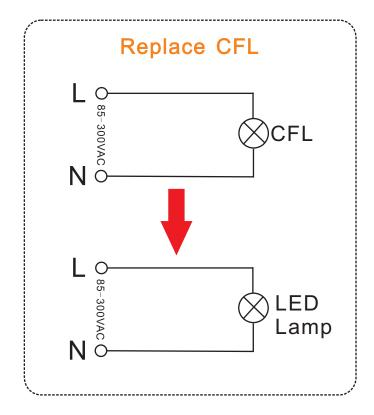


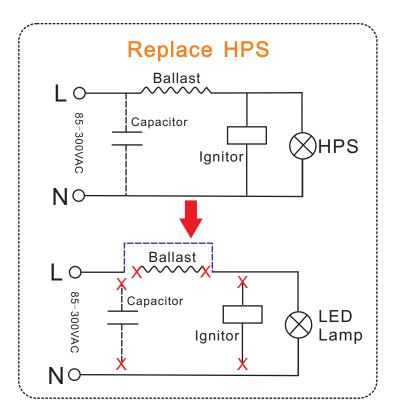
A DIVISION OF CUSTOM CONTROL TECHNOLOGY, INC

2230 West 77th Street. Hialeah, FL 33016 Phone: 305-805-3700 Fax: 305-818-5976 email: gerry@cct-inc.com




Installation






The lamp will be directly fixed on the ceiling as shown below with the mounting hardware during installation.











Note:

- ♦ Don't take the LED lamp apart
- ♦ The LED lamp must work under the right voltage according to the specification
- ♦ Not suitable for dimmers or electronic switches or remote controls